



PRODUCT GUIDE 2024

# TABLE OF **CONTENTS**

	WALL	
	DAMA	9
NEW	STILO SUPREMA	9
NEW	STILO SUPREMA	10
		10
	STILO	11
	NOVA PRO	11
	CLASSICA PLUS	12
	TENDER	
	TRATTO	12
	ISLAND & CEILIN	G
	DAMA ISOLA	14
	HIGH-LIGHT WH	14
NEW	STRATUS ISOLA	15
	INTEGRATED	
	CRISTAL	30
	FLEXA	30
	DOWN DRAFT	
	SCIROCCO LUX	32
	SCIROCCO PLUS	33
	GUIDES	
	ACCESSORY GUIDE	39
	CEILING HEIGHTS	41




### FLUID DYNAMIC OPTIMIZATION

Thanks to an innovative design, the new blower significantly reduces turbulence and vortex of the internal airflow.

### NOISE REDUCTION AND SOUND QUALITY OPTIMIZATION

At maximum power, the new technology limits the noise threshold of the hood up to -6db\*, but it doesn't stop there. It also optimizes the sound produced, reducing the disturbance caused by high frequencies.

### NOW AVAILABLE IN THESE FABER MODELS:



<sup>\*</sup>Data varies depending on the model in which the blower is installed.







- Adjust light setting
- Change fan speed
- Activate boost mode
- Set 24-hour mode
- · Check filter life status
- · Operate auto-off timer

Faber Cloud seamlessly connects the Wi-Fi enabled Faber range hoods to any Andoid or iOS smart device so you can control your kitchen's environment from anywhere.

Control your Wi-Fi enabled Faber range hood with Amazon Alexa, Google Home, or Siri to use voice commands to turn the hood on and off, adjust blower speed and set the auto-timer.

### **NOW AVAILABLE IN THESE FABER MODELS:**





# TUNABLE, PERSONALIZED LIGHTNING

# CHOOSE THE LIGHTING COLOR THAT IS RIGHT FOR YOU.

Faber tunable white LED lighting is a versatile lighting solution that offers six controllable colors and three levels of intensity, allowing you to create the perfect lighting environment for your kitchen activities.

The ability to adjust the color temperature of the lighting allows you to switch between warm and cool tones, depending on your needs.

Warm Lighting can create a cozy, inviting atmosphere, perfect for relaxed gatherings or evening meals, while **Cool Lighting** can provide a bright energizing space, ideal for tasks that require focus and concentration, such as cooking or meal preparation.



### NOW AVAILABLE IN THESE FABER MODELS:









# TECHNOLOGIES THAT IMPROVE AIR QUALITY IN YOUR HOME

# FABER RANGE HOODS ARE CAPABLE OF REMOVING UP TO 95% OF COOKING ODORS.

Breathing clean air inside our homes is essential to our well-being and overall quality of life.

Faber range hoods use technologies that eliminate cooking pollutants for safe, clean and improved air quality in your kitchen.



### **SELF-START**

A special sensor automatically turns the hood on as soon as the air temperature reaches 130°F (or 54°C), making sure the air environment in your kitchen is comfortable.



### **24-HOUR**

The 24-hour feature automatically turns the hood on for 10 minutes every hour, keeping your kitchen fresh and odor free all day long.



### **FILTER ALARM**

The filter saturation alarm takes out the guesswork and will warn you when it is time to clean the grease filters or replace the charcoal filters (for recirculating applications).

### MODELS WITH SELF-START TECHNOLOGY






**BREVA PRO** 

**CAMINO PRO** 

### **MODELS WITH 24-HOUR TECHNOLOGY**



### **MODELS WITH FILTER ALARM TECHNOLOGY**



# WALL RANGE HOODS

BFABER



### DAMA

MODEL	SIZE	COLOR	MOTOR CLASS
DAMA30SSV2	30"	Stainless	295/395/600 CFM
DAMA36SSV2	36"	Stainless	295/395/600 CFM

#### **ACCESSORIES**

HIGH4 High Ceiling Kit (up to 12') DUCT4 **Ductless Conversion Kit** FILTER2 Replacement Charcoal Filter

MUDAMPER6 6" Make Up Air Kit MUDAMPER8 8" Make Up Air Kit REMORIG Wireless Remote Control **WIREBOX** Fixed Wiring Box

### **PYRAMID SHAPE**

Min. / Max. Ceiling Height Canopy Depth / Height **Convertible to Ductless** Controls

Lighting **Ducting Top Grease Filters** 

See page 41 20" D / 6 %6" H Yes - WITH DUCT4 4 Speed Electronic W/ White LED

2 X 1 (W) LED - 1 Level

6" Round

Dishwasher Safe SS Baffle

**Auto Delay Shut Off Intensive Speed ADA Compliant Remote Control Option** Variable Air Management

**Power Cord Included** Sound Pro blower

15 Minutes 10 Minutes Yes - With Remote Control Purchase Separately

Yes (set to 295, 395, 600 CFM)

Yes Yes



### **STILO SUPREMA**

MODEL	SIZE	COLOR	MOTOR CLASS	
STSP30SSV STSP36SSV	30" 36"	Stainless/Glass Front Stainless/Glass Front	295/395/600 CFM 295/395/600 CFM	
ACCESSORIES				
HIGH4 High Ceiling Kit (up to 12')				

DUCT4 **Ductless Conversion Kit** FILTER2 Replacement Charcoal Filter MUDAMPER6 6" Make Up Air Kit MUDAMPER8 8" Make Up Air Kit **REMORIG** Wireless Remote Control

**WIREBOX** Fixed Wiring Box

#### T SHAPE

### **FEATURES**

Min. / Max. Ceiling Height Canopy Depth / Height Convertible to Recirculation **Ducting Top Grease Filters** 

Filter Wash Alarm Lighting **Tunable Lights** 

**Perimeter Aspiration** 

See page 41 17 %" D x 2 %" H Yes - WITH DUCT4 kit

6" Round Stainless Steel Mesh -

Dishwasher safe

Yes

1x4(W) LED Bar - 2 level Change light temperature

Yes Yes

from warm to cool

Variable Air Management Controls

**Intensive Speed** Auto Delay Shut-Off

24 Hour Anti Pollution Mode **ADA Compliant** 

**Remote Control Option** Faber Cloud App Voice Activated

**Power Cord** 

Yes (set to 295, 395, 600 CFM) 4 Speed Digital LED Behind Glass

6 minutes 15 minutes Yes

Yes- With Remote Control or Faber Cloud Add **Purchase Separately** 

Control with Mobile Device Apple Siri, Google Home or Amazon Alexa

Included

Sound Pro



### STILO

MODEL	SIZE	COLOR	MOTOR CLASS
STIL24SSV2	24"	Stainless	295/395/600 CFM
STIL30SSV2	30"	Stainless	295/395/600 CFM
STIL36SSV2	36"	Stainless	295/395/600 CFM
STIL48SSV2	48"	Stainless	295/395/600 CFM
ACCESSODIES	•		

#### ACCESSORIES

High Ceiling Kit Stainless (up to 12') HIGH4

DUCT4 **Ductless Conversion Kit** FILTER2 Replacement Charcoal Filter

MUDAMPER6 6" Make Up Air Kit MUDAMPER8 8" Make Up Air Kit **REMORIG** Wireless Remote Control

**WIREBOX Fixed Wiring Box** 

### **FEATURES**

**Ducting Top** 

Min. / Max. Ceiling Height **Auto Delay Shut Off** 15 Minute See page 41 Canopy Depth / Height 18 ½" D / 2 ¾" H **Intensive Speed** 10 Minute **Convertible to Ductless** Yes - WITH DUCT4

4 Speed Electronic W/ White LED Controls Variable Air Management

Lighting 2 X 1 (W) LED - 1 Level **Power Cord Included** 

6" Round

**Grease Filters** Dishwasher Safe Mesh **ADA Compliant** 

Yes - With Remote Control Yes (set to 295, 395, 600 CFM)

**Purchase Separately** 



### STILO GLASS

MODEL	SIZE	COLOR	MOTOR CLASS
STGL30SSV	30"	Stainless/Glass Front	295/395/600 CFM
STGL36SSV	36"	Stainless/Glass Front	295/395/600 CFM

### **ACCESSORIES**

HIGH4 High Ceiling Kit Stainless (up to 12')

**Remote Control Option** 

DUCT4 **Ductless Conversion Kit** FILTER2 Replacement Charcoal Filter

MUDAMPER6 6" Make Up Air Kit MUDAMPER8 8" Make Up Air Kit **REMORIG** Remote Control **WIREBOX2** Fixed Wiring Box

### **T SHAPE**

### **FEATURES**

FEATORES			
Min. / Max. Ceiling Height	See page 41	Convertible to Recirculating	Yes - With DUCT4
Canopy Depth / Height	17 %" D x 2 %" H	Variable Air Management	Yes (set to 295, 395, 600 CFM)
Controls	4 Speed Digital LED Behind Glass	ADA Compliant	Yes - With Remote Control
Auto Delay Shut-Off	15 Minutes		or Faber Cloud App
Intensive Speed	6 Minutes	Remote Control	Purchase Separately
24 Hour Anti Pollution Mode	Yes	Faber Cloud App	Control with Mobile Device
Filter Wash Alarm	Yes	Voice Activated	Apple Siri, Google Home or
Lighting	2 LED bulbs - 1 Watt - 1 Level		Amazon Alexa
Grease Filters	Stainless Steel Mesh -	Power Cord Included	Yes

**Grease Filters** Stainless Steel Mesh -**Power Cord Included** Dishwasher safe Sound Pro blower

**Ducting Top** 6" Round Yes



### **PYRAMID SHAPE**

### **NOVA PRO**

MODEL	SIZE	COLOR	MOTOR CLASS
NOPR30SSV	30"	Stainless	295/395/600 CFM
NOPR36SSV	36"	Stainless	295/395/600 CFM

#### **ACCESSORIES**

HIGH4 High Ceiling Kit (up to 12') **DUCT5 Ductless Conversion Kit** Long Lasting Replacement FILTER1LL2

Charcoal Filter

Replacement Charcoal Filter FILTER1 **REMORIG** Wireless Remote Control

**WIREBOX** Fixed Wiring Box **MUDAMPER6** 6" Make Up Air Kit **MUDAMPER8** 8" Make Up Air Kit

#### **FEATURES**

**Grease Filters** 

Min. / Max. Ceiling Height Canopy Depth / Height Convertible to Ductless **Controls** Lighting **Ducting Top or Rear Vent** (Vari-Duct)

See page 41 21 %6" D / 10 3%" H Yes - With DUCT5 4 Speed Electronic W/ White LED Variable Air Management 2X5(W)LED-1Level Yes - 6" Round

Dishwasher Safe SS Baffle

**Intensive Speed Delay Auto Shut Off ADA Compliant** Power Cord Included **Remote Control Option** Pro Motor W/ Metal **Impellers** 

10 Minutes 15 Minutes Yes - With Remote Control Yes (set to 295, 395, 600 CFM)

**Purchase Separately** 

### **PYRAMID SHAPE**

# CLASSICA PLUS

MODEL	SIZE	COLOR	MOTOR CLASS
CLPL30SSV2 CLPL36SSV2	30" 36"	Stainless Stainless	295/395/600 CFM 295/395/600 CFM
ACCESSORIES	3		

**HIGHCLPL** High Ceiling Kit (up to 11' 8") **DUCTCLPL Ductless Conversion Kit** Replacement Charcoal Filter FILTER1 FILTER1LL2 Long Lasting Charcoal Filter **REMORIG** Wireless Remote Control **WIREBOX Fixed Wiring Box** 

MUDAMPER6 6" Make Up Air Kit **MUDAMPER8** 8" Make Up Air Kit

### **FEATURES**

Min. / Max. Ceiling Height Canopy Depth / Height **Convertible to Ductless** Controls

Lighting 2 X 1 (W) LED - 1 Level **Ducting Top Grease Filters** 

See page 41 18 ½" D / 9 <sup>13</sup>/<sub>16</sub>" H Yes - With DUCTCLPL 4 Speed Electronic W/ White **LED** 

6" Round Dishwasher Safe Mesh **ADA Compliant** Variable Air Management **Power Cord Included** Remote Control Option

**Auto Delay Shut Off** 

**Intensive Speed** 

15 Minutes 10 Minutes Yes - With Remote Control

Yes (set to 295, 395, 600 CFM)

**Purchase Separately** 



### TENDER

MODEL	SIZE	COLOR	MOTOR CLASS
TEND30SSV TEND36SSV	30" 36"	Stainless Stainless	295/395/600 CFM 295/395/600 CFM

#### **ACCESSORIES**

**HIGHTNDR** High Ceiling Kit Stainless (up to 11' 3") **DUCTCLPL Ductless Conversion Kit** FILTER1 Replacement Charcoal Filter FILTER1LL2 Long Lasting Charcoal Filter REMORIG Wireless Remote Control

Remote Control Option

**WIREBOX** Fixed Wiring Box MUDAMPER6 6" Make Up Air Kit MUDAMPER8 8" Make Up Air Kit

### **CURVED CANOPY**

#### **FEATURES**

Min. / Max. Ceiling Height Canopy Depth / Height **Convertible To Ductless Controls** 

Lighting **Ducting Top Grease Filters**  See page 41 19 <sup>2</sup>/<sub>32</sub>" D /9 <sup>7</sup>/<sub>16</sub>" H Yes - WITH DUCTCLPL 4 Speed Electronic W/ White LED

2 X 1 (W) LED - 1 Level

6" Round

Dishwasher Safe Mesh

Auto Delay Shut Off 15 Minutes **Intensive Speed** 10 Minutes **ADA Compliant** Yes - With Remote Control

Variable Air Management Yes (set to 295, 395, 600 CFM) **Power Cord Included** 

**Purchase Separately** 

# **TRATTO**



MODEL	SIZE	COLOR	MOTOR CLASS	
TRAT30SSV	30"	Glass & SS	295/395/600 CFM	
TRAT36SSV	36"	Glass & SS	295/395/600 CFM	
ACCESSORIES				

HIGH4 High Ceiling Kit (up to 12') DUCT4 **Ductless Conversion Kit** FILTER2 Replacement Charcoal Filter REMORIG Wireless Remote Control **WIREBOX** Fixed Wiring Box

MUDAMPER6 6" Make Up Air Kit MUDAMPER8 8" Make Up Air Kit

### **GLASS CANOPY**

### **FEATURES**

Min. / Max. Ceiling Height See page 41 Canopy Depth / Height 18 ½" D / 1 1½6" H **Convertible To Ductless** Yes - With DUCT4 **Controls** 4 Speed Electronic W/ White LED Lighting 2 X 1 (W) LED - 1 Level **Ducting Top** 6" Round

**Grease Filters** Dishwasher Safe Mesh

**Auto Delay Shut Off** 15 Minutes **Intensive Speed** 10 Minutes **ADA Compliant** 

Yes - With Remote Control Variable Air Management Yes (set to 295, 395, 600 CFM)

**Power Cord Included** Yes

**Remote Control Option** 

**Purchase Separately** 





### DAMA ISOLA

MODEL	SIZE	COLOR	MOTOR CLASS
DAMAIS36SSV	36"	Stainless	295/395/600 CFM

#### **ACCESSORIES**

HIGH2 High Ceiling Kit (up to 10' 10") DUCT2 **Ductless Conversion Kit** FILTER2 Replacement Charcoal Filter **REMORIG** Wireless Remote Control **MUDAMPER6** 6" Make Up Air Kit **MUDAMPER8** 8" Make Up Air Kit

### **ISLAND**

#### **FEATURES**

Min. / Max. Ceiling Height See page 41 Canopy Depth / Height 27 1/2" D / 5 11/16" H Convertible to Ductless Yes - With DUCT2 Controls 4 Speed Electronic W/ White LED

Lighting 4 X 5 (W) LED - 1 Level

**Ducting Top** 6" Round

**Grease Filters** Dishwasher Safe SS Baffle Auto Delay Shut Off 15 Minutes **Intensive Speed** 10 Minutes

**ADA Compliant** Yes - With Remote Control Variable Air Management Yes (set to 295, 395, 600 CFM)

**Power Cord Included** 

**Remote Control Option Purchase Separately** 

**Fixed Wiring Box** Yes Seamless Welded Chimney Yes



### HIGH-LIGHT

.AS

### **PICK A BLOWER**

**IB300** Internal Blower 300 CFM **IB400** Internal Blower 400 CFM **IB600** Internal Blower 600 CFM PRO **RB900** Remote Blower 900 CFM **RB1200** Remote Blower 1200 CFM

### **ACCESSORIES**

FILTER1 Charcoal Filter Kit

FILTER1LL2 Long Lasting Charcoal Filter

FLANGE10 10" Blower Flange

(Required for external blowers, excluding RB900 / RB1200.)

FLANGE3 10" round to 3 1/4" x 10" Flange

**MUDAMPER6** 6" Make Up Air Kit 8" Make Up Air Kit **MUDAMPER8 MUDAMPER10** 10" Make Up Air Kit

Note: If desired you may use your own external blower, purchased separately, rated 2.7 amp maximum suitable for use with solid state variable speed control. FLANGE10 would be required with this installation.

### **CEILING**

### **FEATURES**

**Ducting** 

Min. / Max. Ceiling Height See page 41 **Convertible to Ductless Controls** Lighting **Light Dimmer** 

STAINLESS

Yes - With FILTER1 / FILTER1LL2 4 Speed LED Digital Touch Control 3 (W) LED Light Panel - 2 Level

6" Round / 10" 4-Way Venting

**Auto Delay Shut Off** 30 Minutes **Intensive Speed** 10 Minutes **ADA Compliant** Yes - With Remote Control

Remote Control Yes - Included

**Fixed Wiring Box** Yes **Perimeter Aspiration** Yes





# **STRATUS ISOLA**

MODEL	SIZE	COLOR	MOTOR CLASS
STRTIS36WHV	36"	White Glass	295 / 395 / 600 CFM
STRTIS48WHV	48"	White Glass	295 / 395 / 600 CFM
STRTIS36SSV	36"	Stainless Steel	295 / 395 / 600 CFM
STRTIS48SSV	48"	Stainless Steel	295 / 395 / 600 CFM

### **ACCESSORIES**

FILTER2 Charcoal Filter Kit

FILTER1LL2 Long Lasting Charcoal Filter

MUDAMPER6 6" Make-up Air KitMUDAMPER8 8" Make-up Air Kit

### **CEILING**

### **FEATURES**

Min. / Max. Ceiling Height See page 41 Variable Air Management Yes (set to 295, 395, 600 CFM) Convertible to Recirculation Yes - FILTER1 / FILTER1LL2 Controls 4 Speed LED Digital Touch Control Ducting 6" Round **Intensive Speed** 6 Minutes **Grease Filters** 15 Minutes Dishwasher-safe Mesh Auto Delay Shut-Off Filter Wash Alarm 24 Hour Anti Pollution Mode Yes - With Remote Control of Faber Cloud Add Lighting 2 x 4 (W) LED Bar - 2 level **ADA Compliant Tunable lights** Change light temperature **Remote Control** Yes - Included from warm to cool **Light Dimmer** Faber Cloud App Control with Mobile Device Yes Voice Activated Apple Siri, Google Home or Amazon Alexa Perimetter Aspiration Yes Sound Pro **Power Cord** Yes Yes **Fixed Wiring Box** Yes



# PERIMETRIC FILTER SYSTEM

What's the most effective air extraction technology? It's PERIMETER ASPIRATION, and it's an exclusive FABER technology, of course. Forcing air to speed up through a narrow gap around the perimeter of the panel, purifing the air, reducing noise and improving efficiency.

# INSERT RANGE HOODS





### **PRO LINER**

\*Use your own external blower, purchased separately, rated 4.2amps maximum, suitable for use with solid state variable speed control. If you are using your own external blower with this hood, you need to order the INLBKIT to connect to the hood.

# **INCA PRO PLUS**

MODEL	SIZE	MOTOR CLASS
PICK A LINER		
INPL3019SSNB-B	30" W x 19"	No Blower
INPL3619SSNB-B	36" W x 19"	No Blower
INPL4219SSNB-B	42" W x 19"	No Blower
INPL4819SSNB-B	48" W x 19"	No Blower
INPL3622SSNB-B	36" W x 22"	No Blower
INPL4822SSNB-B	48" W x 22"	No Blower
PICK A BLOWER		
IB300	Internal Blowe	er 300 CFM
IB400	Internal Blowe	er 400 CFM
IB600	Internal Blowe	er 600 CFM PRO
IB1200	Internal Blowe	er 1200 CFM PRO
RB900	Remote Blow	er 900 CFM
RB1200	Remote Blow	er 1200 CFM

### **ACCESSORIES**

FILTER1	Charcoal Filter Kit
FILTER1LL2	Long Lasting Charcoal Filter
INLBKIT	In-Line Blower Connector
	(Required for external blowers, excludes RB900 / RB1200)
MUDAMPER6	6" Make Up Air Kit
MUDAMPER8	8" Make Up Air Kit
MUDAMPER10	10" Make Up Air Kit
	(900 / 1200 CFM)

FΕ	Λ7	FI I		EC
ᆮ	ΑІ	u	ĸ	_3

Cabinet Cut Out	Width: 28 5/8", 34 3/4",	Ducting Top	6" Round or 10" Round
	40 ¾", 46 ¾"	Grease Filters	Dishwasher Safe Pro SS Baffle
	Depth: 19 1/8" or 22 1/8"	ADA Compliant	With A Separate Wall Switch
Height Inside Cabinet	11"	Fixed Wiring Box	Yes
Convertible to Recirculating	yes - With FILTER1 / FILTER1LL2	Installation Mounting	Easy Snap Mounting Clips
Controls	Variable Speed Dial	Hardware	, <u> </u>
Lighting	2 x 5 (W) LED - 1 Level		



### PRO INSERT

# **INCA SD**

MODEL	SIZE	COLOR	MOTOR CLASS
INSD29SSV	29"	Stainless	295/395/600 CFM
INSD35SSV	35"	Stainless	295/395/600 CFM

### **ACCESSORIES**

LINE30ST	$30^{\prime\prime}$ SS Liner (16 - 17 $\%^{\prime\prime}$ D) - Use with INSD29
LINE36ST	$36^{\prime\prime}$ SS Liner (16 - 17 $\%^{\prime\prime}$ D) - Use with INSD29
LINE36PT	36" SS Liner (16 - 17 $\%$ " D) - Use with INSD35
FILTER1	Charcoal Filter Kit
FILTER1LL2	Long Lasting Charcoal Filter Kit
REMORIG	Wireless Remote Control
WIREBOX	Fixed Wiring Box
MUDAMPER6	6" Make Up Air Kit

MUDAMPER6 6" Make Up Air Kit MUDAMPER8 8" Make Up Air Kit

### **FEATURES**

Cabinet Cut Out 29"	27 %" W / 13 %16" D	Grease Filters	Dishwasher Safe SS Mesh
Cabinet Cut Out 35"	33 %" W / 13 %6" D	Auto Delay Shut Off	15 Minute
Height Inside Cabinet	12 <sup>15</sup> /16"	ADA Compliant	Yes - With Remote Control
Convertible to Recirculating	Yes - With FILTER1/FILTER1LL2	Power Cord Included	Yes
Controls	4 Speed Electronic W/White LED	Remote Control Option	Purchase Separately
Lighting	2 x 5 (W) LED - 1 Level	Variable Air Management	Yes (set to 295, 395, 600 CFM)
Ducting Top or Rear Vent	6" Round	Installation Mounting	Easy Snap Mounting Clips
(Vari-Duct)		Hardware	
Intensive Speed	10 Minutes	Pro Motor W/ Metal Impellers	Yes



### **INSERT**

# **INCA HC**

MODEL	SIZE	COLOR	MOTOR CLASS
INHC29SSV	29"	Stainless	295 / 395 / 600 CFM
INHC35SSV	35"	Stainless	295/395/600 CFM
ACCESSORIES	3		
LINE30ST	30" S	S Liner (16 - 17 %" [	)) - Use with INHC29
LINE36ST	36" SS Liner (16 - 17 $\%$ " D) - Use with INHC29		
	70"00		

LINE36ST 36" SS Liner (16 - 17 %" D) - Use with INHC29
LINE36PT 36" SS Liner (16 - 17 %" D) - Use with INHC35
FILTER1 Charcoal Filter Kit
Long Lasting Charcoal Filter Kit
Wireless Remote Control
WIREBOX Fixed Wiring Box

MUDAMPER6 6" Make Up Air Kit
MUDAMPER8 8" Make Up Air Kit

### **FEATURES**

**Grease Filters** 

Cabinet Cut Out 29"	27 %" W / 13 %6" D	Auto Delay Shut Off	15 Minute
Cabinet Cut Out 35"	33 %" W / 13 %6" D	Intensive Speed	10 Minute
Height Inside Cabinet	12 <sup>15</sup> /16"	ADA Compliant	Yes - With Remote Control
Convertible to Recirculating	Yes - With FILTER1/FILTER1LL2	Power Cord Included	Yes
Controls	4 Speed Electronic W/White LED	Remote Control Option	Purchase Separately
Lighting	2 x 5 (W) LED - 1 Level	Variable Air Management	Yes (set to 295, 395, 600 CFM)
Ducting Top or Rear Vent (Vari-Duct)	6" Round	Installation Mounting Hardware	Easy Snap Mounting Clips

Dishwasher Safe SS Mesh



### **INCA PRO 18**

MODEL	SIZE	COLOR	MOTOR CLASS
INPL32SS1200	32"	Stainless	1200 PRO BLOWERS
INPL44SS1200	44"	Stainless	1200 PRO BLOWERS
ACCESSORIES			
FILTER1	Charc	oal Filter Kit	(2 Kits Required)
FILTER1LL2	Long Lasting Charcoal Filter Kit (2 Kits Required)		
MUDAMPER10	10" Make-up Air Kit (900/1200 CFM)		
REMORIG	Remote Control		
WIREBOX	Fixed Wiring Box		

### **PRO LINER**

#### **FEATURES**

Cabinet Cut Out 32" Cabinet Cut Out 44" **Height Inside Cabinet Controls** 

**Auto Delay Shut-Off Intensive Speed** 

Lighting

**Grease Filters** 

31 %" W x 17 %" D 43 11/6" W x 17 3/8" D

11 1/8" (5" more for transition) 4 Speed Electronic with White LED

15 Minutes 10 Minutes

(32") 2 LED bulbs - 1 Watt - 1 Level (44") 4 LED bulbs - 1 Watt - 1 Level Dishwasher Safe Pro Stainless Steel Baffle **Grease Rail Installation Mounting** 

Hardware **Ducting Top** 

Convertible to Recircu-

lating

**ADA Compliant** Remote Control **Power Cord Included**  Yes - Dishwasher Safe Easy Snap Mounting Clips

10" Round

Yes - With FILTER1 /

FILTER1LL2

Yes - With Remote Control

Purchase Separately

Yes



### **INSERT**

# **INCA IN-LIGHT**

MODEL	SIZE	COLOR	MOTOR CLASS
INLT21SSV	21"	Stainless	295/395/600 CFM
INLT28SSV	28"	Stainless	295/395/600 CFM
INLT35SSV	35"	Stainless	295/395/600 CFM

#### **ACCESSORIES**

LINE3OST	30" SS Liner (16 - 17 1/8" D) - Use with INLT28
LINE36ST	36" SS Liner (16 - 17 1/8" D) - Use with INLT28
LINE36PT	36" SS Liner (16 - 17 $\%$ " D) - Use with INLT35
FILTER1	Charcoal Filter Kit
FILTER1LL2	Long Lasting Charcoal Filter Kit
WIREBOX	Fixed Wiring Box
MUDAMPER6	6" Make Up Air Kit
MUDAMPER8	8" Make Up Air Kit
LINSPT301228	30" Self Supporting Liner (17 ½" - 20 ½" D)
INCOTZCIOOO	7011 0 150 11 11 11 11 11 11 11 11 11 11 11 11 11

**LINSPT361228** 36" Self Supporting Liner (17 ½" - 20 ½" D)

LINSPT301228 & LINSPT361228 For Use with INLT28

#### **FEATURES**

Cabinet Cut Out 21" /28" Cabinet Cut Out 35" **Height Inside Cabinet Controls** Lighting **Ducting Top Grease Filters Auto Delay Shut Off** 

 $19 \frac{1}{2}$ " or  $26 \frac{9}{16}$ " W x  $10 \frac{1}{4}$ " D 32 1/8" W x 10 1/4" D

13 1/16"

Convertible to Recirculating Yes - With FILTER1/FILTER1LL2 4 Speed Electronic W/White LED

1x3(W) LED Bar - 1 Level 6" Round

Dishwasher Safe Mesh

15 Minute

**Intensive Speed** 

**ADA Compliant** 

**Power Cord Included** 

**Remote Control** 

Variable Air Management Yes (set to 295, 395, 600 CFM) **Installation Mounting** 

Hardware

**Perimeter Aspiration** 

10 Minute

Yes With Remote Control

Yes

Yes - Included

Easy Snap Mounting Clips

Yes



# **INCA LUX**

MODEL	SIZE	COLOR	MOTOR CLASS
INLX28SSV2	28"	Stainless	295/395/600 CFM 295/395/600 CFM 295/395/600 CFM


### **ACCESSORIES**

LINE30ST	30" SS Liner (16 - 17 1/8" D) - Use with INLX28			
LINE36ST	36" SS Liner (16 - 17 1/8" D) - Use with INLX28			
LINE36PT	36" SS Liner (16 - 17 1/8" D) - Use with INLX35			
FILTER1	Charcoal Filter Kit			
FILTER1LL2	Long Lasting Charcoal Filter Kit			
REMORIG	Wireless Remote Control			
WIREBOX3	Fixed Wiring Box			
MUDAMPER6	6" Make Up Air Kit			
<b>MUDAMPER8</b>	8" Make Up Air Kit			
LINSPT301228	30" Self Supporting Liner (17 ½" - 20 ½" D)			
LINSPT361228	36" Self Supporting Liner (17 $\frac{1}{2}$ " - 20 $\frac{1}{2}$ " D)			

LINSPT301228 & LINSPT361228 For Use with INLX28

### **FEATURES**

_				
	Cabinet Cut Out 21" /28"	19 ½" or 26 ¾6" W x 10 ¼" D	Intensive Speed	10 Minute
	Cabinet Cut Out 35"	32 1/8" W x 10 1/16" D	ADA Compliant	Yes - With Remote Control
	Height Inside Cabinet	12 3/4"	Power Cord Included	Yes
	Convertible to Recirculating	Yes - With FILTER1/FILTER1LL2	Remote Control Option	Purchase Separately
	Controls	4 Speed Electronic W/White LED	Variable Air Management	Yes (set to 295, 395, 600 CFM)
	Lighting	2 x 4 (W) LED Bar - 1 Level	Installation Mounting	Easy Snap Mounting Clips
	Ducting Top	6" Round	Hardware	
	Grease Filters	Dishwasher Safe Mesh	Perimeter Aspiration	Yes
	Auto Delay Shut Off	15 Minute	Sound Pro Blower	Yes



# **INCA LUX PLUS**

MODEL	SIZE	COLOR	MOTOR CLASS
INLP28SSV	28"	Stainless	295/395/600 CFM

### **ACCESSORIES**

LINE30ST	30" SS Liner (16 - 17 1/8" D)
LINE36ST	36" SS Liner (16 - 17 1/8" D)

**LINSPT301228** 30" Self Supporting Liner (17 ½" - 20 ½" D) **LINSPT361228** 36" Self Supporting Liner (17 ½" - 20 ½" D)

FILTER1 Charcoal Filter Kit

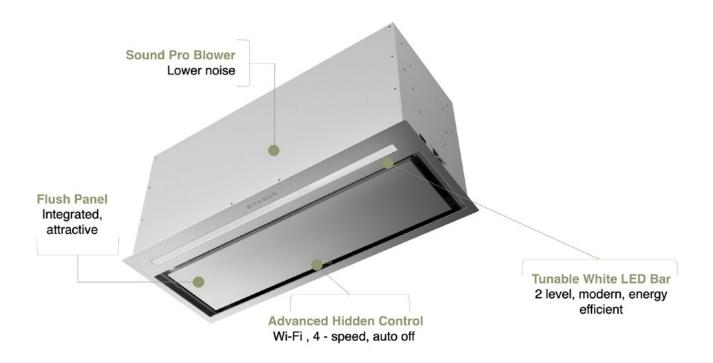
FILTER1LL2 Long Lasting Charcoal Filter Kit

REMORIG Remote Control
WIREBOX3 Fixed Wiring Box
MUDAMPER6 6" Make-up Air Kit
MUDAMPER8 8" Make-up Air Kit

# FEATURES

Cabinet Cut Out	26 %6" W x 10 %6" D	Filter Wash Alarm	Yes
Height Inside Cabinet	12 3/4"	Installation Mounting Hardware	Easy Snap Mounting Clips
Controls	4 Speed Electronic with	Ducting Top	6" Round
	White LED	Convertible to Recirculating	Yes - With FILTER1 / FILTER1LL2
Auto Delay Shut-Off	15 Minutes	ADA Compliant	Yes - With Remote Control
Intensive Speed	6 Minutes		or Faber Cloud App
24 Hour Anti-Pollution Mode	Yes	Remote Control Option	Purchase Separately
Lighting	1 x 4 (W) LED Bar - 2 Level	Faber Cloud App	Control with Mobile Device
Tunable Lights	Change light temperature	Voice Activated	Apple Siri, Google Home or
	from warm to cool		Amazon Alexa
Light Dimmer	Yes	Power Cord Included	Yes
Grease Filters	Dishwasher Safe Mesh	Sound Pro blower	Yes

### INCA LUX PLUS: PREMIUM, FLUSH-MOUNTED INSERT





# **INCA SMART SS**

MODEL	SIZE	COLOR	MOTO CLASS	
INSP28SS240	28"	Stainless Steel	240 CFM	
INSP28SS400	28"	Stainless Steel	400 CFM	
INSP28SS600	28"	Stainless Steel	600 CFM	
ACCESSORIES				
LINE3OST	30" SS Liner (16 - 17 1/8" D)			
LINE36ST	36" SS Liner (16 - 17 %" D)			
FILTER4	Charcoal Filter Kit (240 CFM Only)			
FILTER1	Charcoal Filter Kit (400/600 CFM Only)			

WIREBOX Fixed Wiring Box (400/600 CFM Only) **LINSPT301228** 30" Self Supporting Liner (17 ½" - 20 ½" D) **LINSPT361228** 36" Self Supporting Liner (17 ½" - 20 ½" D)

(400/600 CFM ONLY)

Long Lasting Charcoal Filter Kit

### **FEATURES**

Cabinet Cut Out	26 %" W 10 ½" D	Lighting	2 x 4 (W) LED - 1 Level
Body Width/Depth	25 %" W X 10 ¼" D	Duct Top	6" Round (SS400 & 600)
Height Inside Cabinet	7 ½6" (28SS240)	Duct Top	5" Round (SS240)
	12 ¾" (28SS400/600)	Grease Filters	Dishwasher Safe Mesh
Convertible to Recirculating	Yes - With FILTER1/	Intensive Speed	10 Minutes
	FILTER1LL2 (\$\$400/600)	ADA Compliant	No
	FILTER4 (SS240)	Power Cord included	Yes
Controls	4 Speed Electronic	Installation Mounting Hardware	Easy Snap Mounting Clips
	Button With LED	installation Flouriting Hardware	Lasy Shap Mounting Clips

FILTER1LL2



# **INCA SMART GR**

MODEL	SIZE	COLOR	MOTOR CLASS
INSM21GR240	21"	Painted Gray	240 CFM
INSM28GR240	28"	Painted Gray	240 CFM

### **ACCESSORIES**

LINE30ST 30" SS Liner (16 - 17 1/8") LINE36ST 36" SS Liner (16 - 17 1/8") FILTER4 Charcoal Filter Kit LINSPT301228 30" Self Supporting Liner (17 ½" - 20 ½" D)

36" Self Supporting Liner (17 ½" - 20 ½" D) LINSPT361228

LINSPT301228 & LINSPT361228 For Use with INSM28GR240

### **INSERT**

#### **FEATURES** Cabinet Cut Out 21" 19 %16" W x 10 1/2" D 2 x 4 (W) LED - 1 Level Lighting Cabinet Cut Out 28" 26 %16" W x 10 1/2" D **Duct Top** 5" Round

Body Width/Depth 20 %6" or 27 5/8" W x 10 1/4" D **Grease Filters** Dishwasher Safe Mesh

**Height Inside Cabinet** 7 1/16" **ADA Compliant** Separate Wall Switch Required

Convertible to Recirculating Yes - With FILTER4 **Power Cord included** 

Controls 3 Speed Slider **Installation Mounting Hardware** Easy Snap Mounting Clips





**PRO CANOPY** 

# **CAMINO PRO**

MODEL	SIZE	COLOR	MOTOR CLASS	
CAPR36SS600	36"	Stainless	600 CFM PRO METAL IMPELLERS	
CAPR36SS1200	36"	Stainless	1200 CFM PRO METAL IMPELLERS	
CAPR48SS1200	48"	Stainless	1200 CFM PRO METAL IMPELLERS	
CHOOSE YOUR D	ист сс	OVER		
CHIM2224	36" C	amino Chimi	ney 8' - 9' Ceiling	
CHIM2248	36" C	amino Chimi	ney 9' - 11' Ceiling	
CHIM3424	48" Camino Chimney 8' - 9' Ceiling			
CHIM3448	48" Camino Chimney 9' - 11' Ceiling			
ACCESSORIES				
CFMRED	CFM I	Reducer Kit 3	300 CFM	
CFMRED2	CFM Reducer Kit 400 CFM			
MUDAMPER6	6" Ma	ike Up Air Kit	t	
MUDAMPER8	8" Ma	ıke Up Air Kit	t	
MUDAMPER10	10" M	ake Up Air K	it	
FILTER1	Replacement Charcoal Filter Kit (2 x 1200 CFM)			
FILTER1LL2	Long Lasting Charcoal Filter Kit (2 x 1200 CFM)			

E	F	Δ.	П	ID	ES


Min./Max. Ceiling Height	See page 41	Grease Filters	Dishwasher Safe Pro SS Baffle
Canopy Depth/Height	24" D/18" H	Auto Delay Shut Off	10 Minute
Convertible to Recirculating	Yes - FILTER1 / FILTER1LL2	Intensive Speed	10 Minute
Controls	4 Speed Electronic Rotary Knob	ADA Compliant	No
Lighting	2 (36") or 4 (48") X 5 (W)	Fixed Wiring Box	Yes
	LED - 2 Level	Pro Motor W/ Metal Impellers	Yes
Light Dimmer	Yes		
<b>Ducting Top or Rear Vent</b>	6" Round	Self Start Heat Sensor	Yes
(Vari-Duct) 600CFM*		Transition	10" Included
Ducting Top 1200 CFM*	2 (6")1200 CFM or 1 (10") Round		

 $<sup>^*</sup>$ Vari-Duct rear venting only available on Camino Pro 36" 600 CFM

### SELF-START HEAT SENSOR TECHNOLOGY

Electronic rotary knob changes LED colors for each speed and blinks for functions. The Self-Start Heat Sensor Technology activates your hood automatically when the air temperature reaches 130°F (54°C).









### WALL

# **BREVA PRO 18**

BREV368SS600 36" Stainless 295/395/600 CFM PRO METAL IMPELLERS BREV48SS1200 48" Stainless 1200 CFM PRO METAL IMPELLERS  ACCESSORIES  TELEPRO30 Telescopic Chimney Kit 30" TelePRO36 Telescopic Chimney Kit 36" TelePRO48 Telescopic Chimney Kit 48" FILTER6 Charcoal Filter BACK30 Backsplash 30" BACK36 Backsplash 36" BACK48 Backsplash 48"  WIREBOX2 Fixed Wire Box  DUCTGRT304 Ductless Vent Grate Recirc. Kit 30" (Adds 4" Height) DUCTGRT364 Ductless Vent Grate Recirc. Kit 36" (Adds 4" Height) IB600PR 1200 CFM Pro Motor (For BREV368SS600 - Adds a Second Blower)	MODEL	SIZE	COLOR	MOTOR CLASS
TELEPRO30 Telescopic Chimney Kit 30" TELEPRO36 Telescopic Chimney Kit 36" TELEPRO48 Telescopic Chimney Kit 48" FILTER6 Charcoal Filter BACK30 Backsplash 30" BACK36 Backsplash 36" BACK48 Backsplash 48" WIREBOX2 Fixed Wire Box DUCTGRT304 Ductless Vent Grate Recirc. Kit 30" (Adds 4" Height) DUCTGRT364 Ductless Vent Grate Recirc. Kit 36" (Adds 4" Height) IB600PR 1200 CFM Pro Motor (For BREV368SS600 - Adds a Second Blower)	BREV368SS600	36"	Stainless	• •
TELEPRO36 Telescopic Chimney Kit 36" TELEPRO48 Telescopic Chimney Kit 48"  FILTER6 Charcoal Filter BACK30 Backsplash 30" BACK36 Backsplash 36" BACK48 Backsplash 48"  WIREBOX2 Fixed Wire Box  DUCTGRT304 Ductless Vent Grate Recirc. Kit 30" (Adds 4" Height) DUCTGRT364 Ductless Vent Grate Recirc. Kit 36" (Adds 4" Height) IB600PR 1200 CFM Pro Motor (For BREV368SS600 - Adds a Second Blower)	ACCESSORIES			
MUDAMPER8 8" Make-up Air Kit	TELEPRO36 TELEPRO48 FILTER6 BACK30 BACK36 BACK48 WIREBOX2 DUCTGRT304 DUCTGRT364 IB600PR REMORIG	Telesco Telesco Charc Backs Backs Backs Fixed Ductle 1200 C Remo	opic Chimnopic Chimne oal Filter plash 30" plash 36" plash 48" Wire Box ess Vent Grates FM Pro Motor te Control	ey Kit 36" y Kit 48"  Ite Recirc. Kit 30" (Adds 4" Height) e Recirc. Kit 36" (Adds 4" Height) (For BREV368SS600 - Adds a Second Blower)

F	ΕÆ	۱Τ	UI	RE	ΞS

Canopy Depth / Height	25" D x 18" H	Ducting Top or Rear Vent	8" Round
Controls	5 Speed LED Digital Electronic	(Vari-Duct)	With 2nd blower, 10" Round
	Control	Convertible to Recirculating	Yes - With DUCTGR Kit
Self-Start Heat Sensor	Yes	Variable Air Management	Yes (set to 295, 395, 600
Auto Delay Shut-Off	30 Minutes		CFM)
Intensive Speed	2 Levels x 6 Minutes	ADA Compliant	Yes - With Remote Control
Lighting	2 LED Bulbs - 1 Watt - 3 Level on 30"		or Faber Cloud App
	3 LED Bulbs - 1 Watt - 3 Level on 36"	Remote Control Option	Purchase Separately
	4 LED Bulbs - 1 Watt - 3 Level on 48"	Faber Cloud App	Control with Mobile Device
Grease Filters	Dishwasher Safe Pro Stainless Steel Baffle	Voice Activated	Apple Siri, Google Home or Amazon Alexa
Filter Wash Reminder	Yes	Power Cord Included	Yes
Grease Rail	Yes- Dishwasher Safe	24 Hour Anti Pollution Mode	Yes



**UNDER CABINET** 

# **BREVA PRO 11**

MODEL	SIZE	COLOR	MOTOR CLASS			
BREV301SS600	30"	Stainless	295/395/600 CFM PRO METAL IMPELLERS			
BREV361SS600	36"	Stainless	295/395/600 CFM PRO METAL IMPELLERS			
ACCESSORIES						
TELEPRO30	Teles	copic Chim	ney Kit 30"			
TELEPRO36	Teles	copic Chim	ney Kit 36"			
FILTER6	Charc	Charcoal Filter				
BACK30	Backs	splash 30"				
BACK36		splash 36"				
WIREBOX2	Fixed	Wire Box				
DUCTGRT304			rate Recirc. Kit 30" (Adds 4" Height)			
DUCTGRT364	Ductless Vent Grate Recirc. Kit 36" (Adds 4" Height)					
REMORIG	Remo	te Control				
MUDAMPER8	8" Ma	ke-up Air Kit	t			

FEATURES			
Canopy Depth / Height	23" D x 11" H	Ducting Top or Rear Vent	8" Round
Controls	5 Speed LED Digital Electronic	(Vari-Duct)	
	Control	Convertible to Recirculating	Yes - With DUCTGR Kit
Heat Sensor	Yes	Variable Air Management	Yes (set to 295, 395, 600 CFM)
Auto Delay Shut-Off	30 Minutes	ADA Compliant	Yes - With Remote Control
Intensive Speed	2 Levels x 6 Minutes		or Faber Cloud App
Lighting	2 LED Bulbs - 1 Watt - 3 Level on 30"	Remote Control Option	Purchase Separately
	3 LED Bulbs - 1 Watt - 3 Level on 36"	Faber Cloud App	Control with Mobile Device
Grease Filters	Dishwasher Safe Pro Stainless	Voice Activated	Apple Siri, Google Home or Amazon Alexa
	Steel Baffle		,a_o
Filter Wash Alarm	Yes	Power Cord Included	Yes
Grease Rail	Yes - Dishwasher Safe	24 Hour Anti Pollution Mode	Yes



# **LEVANTE E**

MODEL	SIZE	COLOR	MOTOR CLASS
LEVE24SS200	24"	Stainless	200 CFM
LEVE24WH200	24"	White	200 CFM
LEVE30SS200	30"	Stainless	200 CFM
LEVE30WH200	30"	White	200 CFM
ACCESSORIES			
FILTER8	Charc	oal Filter Kit	

### **UNDER CABINET**

#### **FEATURES**

Canopy Depth / Height 21" D / 5 ½" H Controls 2-speed Rocker Switch Lighting 1 X 40 (W) Incandescent - 1 Level **Ducting Top** 7" Round

(Vari-Duct)

**Ducting Top or Rear Vent** 3 1/4" X 10" Rectangle

**Grease Filters** Dishwasher Safe Mesh **ADA Compliant** Yes - with Separate Wall Switch

**Fixed Wiring Box** 

**Convertible to Ductless** Yes - with Charcoal Filter Kit

(one included)



# **LEVANTE II**

MODEL	SIZE	COLOR	MOTOR CLASS
LEVT30SS395 LEVT36SS395	30" 36"	Stainless Stainless	395 CFM PRO 395 CFM PRO
ACCESSORIES	30	Stalliless	333 61111110
FILTER5 REMORIG	0	oal Filter Kit ess Remote C	Control

**UNDER CABINET** 

### **FEATURES**

Canopy Depth / Height 21" D / 5 1/2" H Controls 4 Speed Electric W/ White LED Lighting 2 X 5 (W) LED - 1 Level **Ducting Top** 7" Round

**Ducting Rear Vent** 3 1/4" X 10" Rectangle

(Vari-Duct)

**Grease Filters** Dishwasher Safe SS Mesh

Auto Delay Auto Off **Intensive Speed** 

**Remote Control Option ADA Compliant** 

**Fixed Wiring Box** 

Convertible to Recirculating

15 Minute 10 Minute

Purchase Separately

Yes - With Remote Control

Yes

Yes - With FILTER5

IMPORTANT NOTE: The LEVE and LEVT have grills for ductless installation on the front slope of the hood.



# **LEVANTE G**

MODEL	SIZE C	OLOR	MOTOR CLASS
LEVG24SS300	24" St	tainless	300 CFM
LEVG30SS300	30" St	tainless	300 CFM
ACCESSORIES			
FILTER5	Charcoa	al Filter Ki	t

### **UNDER CABINET**

#### **FEATURES**

Dishwasher Safe Mesh Canopy Depth / Height 21" D / 5 ½" H **Grease Filters Controls** 4 Speed Electronic Push Button **Intensive Speed** 10 Minute Lighting 2 X 35 (W) Halogen - 1 Level **ADA Compliant** No **Ducting Top** 7" Round **Fixed Wiring Box** Yes **Ducting Rear Vent** 3 1/4" X 10" Rectangle **Convertible to Ductless** Yes (Vari-Duct) Yes - With FILTER5 Convertible to Recirculating

**IMPORTANT NOTE:** The LEVG has grills for ductless installation on the front slope of the hood.



### **TIVANO**

MODEL	SIZE	COLOR	MOTOR CLASS
TVNO30SS395	30"	Stainless	395 CFM
TVNO36SS395	36"	Stainless	395 CFM
ACCESSORIES			
FILTER5	Char	coal Filter K	it
REMORIG	Remo	ote Control	

**UNDER CABINET** 

### **FEATURES**

Canopy Depth / Height 23" D x 9" H **Ducting Top or Rear Vent** 7" round (top), 3 1/4" x 10" **Controls** 4 Speed Electronic with White LED Rectangle (top/back) (Vari-Duct) **Auto Delay Shut-Off** 15 Minutes Convertible to Recirculating Yes - With FILTER5 **Intensive Speed** 10 Minutes **ADA Compliant** Yes - With Remote Control 2 LED bulbs - 5 Watts - 1 Level Lighting **Remote Control Option Purchase Separately Grease Filters** Stainless Steel Mesh - Dishwasher **Fixed Wiring Box** Yes





### **SLIDE OUT**

**Grease Filters** 

### **CRISTAL**

MODEL	SIZE	COLOR	MOTOR CLASS		
CRIS30SS600	30"	Stainless	600 CFM		
CRIS36SS600	36"	Stainless	600 CFM		
CRIS30SS400	30"	Stainless	400 CFM		
CRIS36SS400	36"	Stainless	400 CFM		
CRIS30SS300	30"	Stainless	300 CFM		
CRIS36SS300	36"	Stainless	300 CFM		
<b>ACCESSORIES</b>					
FILTER1	Charcoal Filter Kit				
FILTER1LL2	Long	Lasting Charcoa	l Filter Kit		

**MUDAMPER6** 6" Make Up Air Kit **MUDAMPER8** 8" Make Up Air Kit **WIREBOX** Fixed Wiring Box

### **FEATURES**

Cabinet Cut Out 30" Cabinet Cut Out 36" **Controls** Lighting **Ducting Top or Rear Vent** (Vari-Duct)

25 1/8" W X 10" D 31 1/8" W X 10" D Convertible to Recirculating Yes - with FILTER1 / FILTER1LL 3 Speed Slider 2 X 5 (W) LED - 1 Level 6" Round Dishwasher Safe Mesh

**ADA Compliant Power Cord Included** Installation Mounting Hardware Easy Snap Mounting Clips Auto On / Off

Front Panel Integration

Yes With Separate Wall Switch

Yes - Fan/Lights Activate When Pulled-out and Pushed-in Front strip can be replaced with material to match

your cabinets.



# **FLEXA**

MODEL	SIZE	COLOR	MOTOR CLASS	
FLEX24SS300	24"	Stainless	300 CFM	
FLEX30SS300	30"	Stainless	300 CFM	
<b>ACCESSORIES</b>				
FILTER7	Charc	oal Filter Kit		

### **SLIDE OUT**

### **FEATURES**

Cabinet Cut Out 24" Cabinet Cut Out 30" Convertible to Recirculating Yes - With FILTER7 **Controls** Lighting **Ducting Top Grease Filters** 

19 3/4" W X 10 3/8" D 23 11/16" W X 10 3/8" D 3 Speed Slider 2 X 4 (W) LED - 1 Level

5" Round Dishwasher Safe Mesh **ADA Compliant Power Cord Included Installation Mounting** Hardware

Auto On / Off

**Front Panel Integration** 

Yes With Separate Wall Switch


Yes

Easy Snap Mounting Clips

Yes - Fan/Lights Activate When Pulled-out and Pushed-in

Front strip can be replaced with material to match

your cabinets.





### **DOWNDRAFT**

# SCIROCCO LUX 15" TALL RISE / 4" DEEP

· · · · · · · · · · · · · · · · · · ·								
MODEL	SIZE	COLOR	MOTOR CLASS					
SCLX3015BKNB-B	30"	Blk Glass w/SS	No Blower					
SCLX3615BKNB-B	36"	Blk Glass w/SS	No Blower					
BLOWERS								
IBDD600-B	Intern	al Blower 600 CF	M PRO					
RB900	Remo	te Blower 900 CF	M					
		ires WIREBOXCLX)						
RB1200		te Blower 1200 C	FM					
	(Requ	ires WIREBOXCLX)						
ACCESSORIES								
MUDAMPER6	6" Ma	ke Up Air Kit						
MUDAMPER8	8" Ma	ke Up Air Kit						
MUDAMPER10	10" M	ake Up Air Kit						
DUCTSCIR	Ductl	ess Conversion Kit	t					
REMORIG	Wirel	ess Remote Contr	ol					
WIREBOXSCLX		Box for Remote 8	4					
	In-Lin	In-Line Blowers						
CFMRED	CFM	CFM Reducer Kit (300 CFM)						
CFMRED2	CFM	Reducer Kit (400	CFM)					
FLANGE10	10" BI	ower Flange (Red	uired for external					

blowers, excluding RB900 / RB1200.)

10" Round to 3  $\frac{1}{4}$ " x 10" Flange

MUDAMPER10 for use with 900 / 1200 CFM motors WIREBOXSCLX - Required for SCLX with external blowers

<b>FEATU</b>	RES
--------------	-----

Convertible to Ductless	Yes With DUCTSCIR	Intensive Speed	10 Minute
Controls	4-speed Electronic Soft Touch Controls	24 Hour Anti-Pollution Mode	Yes
Lighting	Led Light Bar - 2 Level	ADA Compliant	Yes - With Remote Control
Ducting (Vari-Duct)	6" Round (Internal) or	Power Cord Included	Yes
	10" Round (Remote)	Remote Control Option	Purchased Separately
Multiple Ducting	Yes	Reversible Motor Box	Yes
Options		Perimeter Aspiration	Yes
Grease Filters	Dishwasher Safe Mesh	<b>Built-in Safety Features</b>	Yes
Auto Delay Shut Off	30 Minute		

**FLANGE3** 



# **SCIROCCO PLUS**

14" TALL RISE / 2 1/2" DEEP

MODEL	SIZE	COLOR	MOTOR CLASS
SCIR3014SSNB-B	30"	Stainless Steel	No Blower
SCIR3614SSNB-B	36"	Stainless Steel	No Blower
BLOWERS			
IBDD600-B	Interr	nal Blower 600 CF	M PRO
RB900	Remo	te Blower 900 CF	M
RB1200	Remo	ote Blower 1200 C	FM
ACCESSORIES			
MUDAMPER6	6" Ma	ake Up Air Kit	
MUDAMPER8	8" Ma	ake Up Air Kit	
MUDAMPER10	10" M	ake Up Air Kit	
DUCTSCIR	Ductl	ess Conversion Ki	t
CFMRED	CFM	Reducer Kit (300	CFM)
CFMRED2	CFM	Reducer Kit (400	CFM)
FLANGE10	10" Bl	lower Flange (Rec	uired for external
	blowe	ers, excluding RB9	00 / RB1200.)
FLANGE3	10" R	ound to 3 ¼" x 10"	Flange

MUDAMPER10 for use with 900 / 1200 CFM motors

### **FEATURES**

Convertible to Ductless Yes With DUCTSCIR Built-in Safety Features Yes

Controls Variable Speed Slider With Grease Filters Dishwasher Safe SS Mesh

On/Off Button Reversible Motor Box Yes

**Ducting (Vari-Duct)** 6" Round (Internal) or 10" Round (Remote)

Multiple Ducting Options Yes

### THERE'S A HOOD: IT'S IN THE LIGHT FITTING.

With the Up & Down technology, Faber perfectly integrates hood and light fitting, combining the needs of aspiration with those of design and lighting.

#### AN AMAZING SPACE-SAVING SOLUTION.

These hoods are excellent space-saving solutions capable of illuminating and enhancing any type of environment, from the most linear to the most sophisticated.

The Zoom Island hoods are technologically advanced and perfectly shaped, offering freedom of movement within the cooking zone. It revolutionizes the concept of cooktop hood lighting, transforming it into a real point of light for the kitchen.



MODEL SIZE COLOR MOTOR CLASS

**ZOOMIS16SS400-B** 16" Stainless 400 CFM

### **ACCESSORIES**

FILTER1 Replacement Charcoal Filter Kit FILTER1LL2 Long Lasting Charcoal Filter Kit

### **ICONIC**

#### **FEATURES**

**Grease Filters** 

7' min - 9' max 30 Minute Min./Max. Ceiling Height **Auto Delay Shut Off** Maximum Zoom Movement 34" **Intensive Speed** 10 Minute

Up/Down Technology 24 Hour Anti-Pollution Mode Yes Yes **Controls** 5 Speed LED Digital Control **ADA Compliant** Yes - With Remote Control

Lighting (Zoom Hood) 4 x 1 (W) LED - 1 Level **Perimetric Aspiration** Yes **Ducting** Recirculating Only - Charcoal Remote Control Yes - Included

Filter Kit included **Fixed Wiring Box** Yes

Dishwasher Safe Mesh



### **CHLOE**

	V	- COLOIN					
CHLO28BK600	28"	Painted Black	600 CFM				
CHLO36BK600	36"	Painted Black	600 CFM				
ACCESSORIES							
FILTER1	Charco	oal Filter Kit					
FILTER1LL2	Long L	Long Lasting Charcoal Filter Kit					
СНІМСНВК	Black (	Chimney Kit (14	½6" - 29 %6" H)				
CFMRED	CFM F	Reducer Kit (30	00 CFM)				
CFMRED2	CFM F	Reducer Kit (40	00 CFM)				
REMORIG	Remot	Remote Control					
MUDAMPER6	6" Make Up Air Kit						
MUDAMPER8	8" Mal	8" Make Up Air Kit					
MUDAMPER10	10" Ma	ke Up Air Kit					

### **ICONIC**

### **FEATURES**

Min. / Max. Ceiling Height See page 41 Canop Depth / Height 13 <sup>3</sup>/<sub>4</sub>" D / 12 <sup>5</sup>/<sub>8</sub>" H **Convertible To Ductless** Yes With FILTER1/FILTER1LL2 **Controls** 4 Speed LED Digital Control Lighting 1 x 3 (W) LED Light Bar 2 Level

**Light Dimmer** Yes **Ducting Top or Rear Vent** (Vari-Duct)

6" Round

**Grease Filters** Filter Wash Alarm **Intensive Speed ADA Compliant Perimeter Aspiration** 

SIZE COLOR

**Remote Control Option** Rear Mounting Bracket **Fixed Wiring Box** 

Dishwasher Safe Mesh

10 Minutes Yes - With Remote Control **Purchase Separately** Yes

Included Yes

**MOTOR CLASS** 



### **CYLINDRA**

MODEL	SIZE	COLOR	MOTOR CLASS
CYLN15SS600	15"	Stainless	600 CFM PRO
<b>ACCESSORIES</b>			
FILTER2	Charc	oal Filter Kit	

CFMRED CFM Reducer Kit (300 CFM)
CFMRED2 CFM Reducer Kit (400 CFM)

REMORIG Remote Control
MUDAMPER6 6" Make Up Air Kit
MUDAMPER8 8" Make Up Air Kit

### **CYLINDER**

#### **FEATURES**

Min. / Max. Ceiling HeightSee page 41Intensive Speed10 minuteConvertible to RecirculatingYes With FILTER224 Hour Anti-Pollution ModeYes

Controls4 Speed LED Digital ControlADA CompliantYes With Remote ControlLighting2 x 1 (W) LED - 2 LevelRemote Control OptionPurchase Separately

Ducting Top or Rear Vent6" RoundPro Motor W/ Metal ImpellersYesVari-DuctYesPerimeter AspirationYesGrease FiltersDishwasher Safe MeshFixed Wiring BoxYes

Grease Filter Wash Alarm Yes



# CYLINDRA ISOLA

MODELSIZECOLORMOTOR CLASSCYLNIS15SS60015"Stainless600 CFM PRO

### **ACCESSORIES**

FILTER2 Charcoal Filter Kit

CFMRED CFM Reducer Kit (300 CFM)

CFM Reducer Kit (400 CFM)

REMORIG Remote Control

MUDAMPER6 6" Make Up Air Kit
MUDAMPER8 8" Make Up Air Kit

### **ISLAND**

#### **FEATURES**

Min./Max. Ceiling HeightSee page 41Intensive Speed10 MinuteConvertible to RecirculatingYes With FILTER224 Hour Anti-Pollution ModeYes

Controls4 Speed LED Digital ControlADA CompliantYes - With Remote ControlLighting2 x 1 (W) LED - 2 LevelRemote Control OptionPurchase Separately

**Ducting Top** 6" Round **Pro Motor W/ Metal Impellers** Yes

Grease Filters

Dishwasher Safe Mesh

Grease Filter Wash Alarm

Yes

Fixed Wiring Box

Yes

### **FABER MODEL NUMBER SYSTEM**

Model Example		Мо	del		Isl	and	Wid	dth	th or ght	Col	or	(	CFM (	Class		VAM	Model Year
ZOOMIS16SS400-B	Z	0	0	М	ı	S	1	6		S	S		4	0	0		-B
BREV48SS1200	В	R	Е	V			4	8		S	S	1	2	0	0		
NOPR30SSV	N	0	Р	R			3	0		S	S					V	
Blower Needed												N	В				
Island					ı	S											
Stainless Steel										S	S						
White										W	Н						
Gray										G	R						
Black										В	K						

### **FABER FACTS**

### **FABER TECHNOLOGIES**



# FILTER1LL2 LONG LASTING CHARCOAL FILTER

- A Faber first! Wash and recharge charcoal filters up to 8 times
- Lasts up to 4 years vs. the normal charcoal filter that lasts 6 months



### **Vari-Duct**

# ADDS DUCTING FLEXIBILITY TO YOUR INSTALLATION!

- Look for the "Vari-Duct" phrase in the Product Guide
- Duct up (vertical) or rotate the blower to the back (horizontal)
- Reduce ducting when on an outside wall and improves performance

### **ACCESSORY GUIDE**

Model #	Item Description	Includes	Models Compatible with
BACK30	Backsplash 30"	Telescoping backsplash and hardware	Breva Pro 30" ONLY
BACK36	Backsplash 36"	Telescoping backsplash and hardware	Breva Pro 36" ONLY
BACK48	Backsplash 48"	Telescoping backsplash and hardware	Breva Pro 48" ONLY
CFMRED	Cfm Reducer Kit	Reducer	Camino Pro, Chloe, Cylindra, Cylindra Isola, Scirocco Plus, Scirocco Lux
CFMRED2	Cfm Reducer Kit	Reducer	Camino Pro, Chloe, Cylindra, Cylindra Isola, Scirocco Plus, Scirocco Lux
CHIM2224	SS Chimney Kit 36" - 8 - 9'	Chimney And Hardware	Camino Pro 36 ONLY
CHIM2248	SS Chimney Kit 36" - 9 - 11'	Chimney And Hardware	Camino Pro 36 ONLY
CHIM3424	SS Chimney Kit 48" - 8 - 9'	Chimney And Hardware	Camino Pro 48 ONLY
CHIM3448	SS Chimney Kit 48" - 9 - 11'	Chimney And Hardware	Camino Pro 48 ONLY
СНІМСНВК	Black Chimney Kit	Chimney And Hardware	Chloe
DUCT2	Ductless Kit	Chimney, Diverter, Vent Grids, Charcoal	Dama Isola
DUCT4	Ductless Kit	Charcoal, Diverter	Dama, Stilo, Stilo Glass, Stilo Suprema, Tratto
DUCT5	Ductless Kit	Charcoal, Diverter	Nova Pro
DUCTCLPL	Ductless Kit	Charcoal, Diverter	Classica Plus, Tender
DUCTGRT304	Ductless Vent Grate Recirc. Kit 30" (adds 4" Height)	Ductless Grate, Charcoal Filters, Hardware	Breva Pro 30" ONLY
DUCTGRT364	Ductless Vent Grate Recirc. Kit 36" (adds 4" Height)	Ductless Grate, Charcoal Filters, Hardware	Breva Pro 36" ONLY
DUCTSCIR	Ductless Kit	Transition Box, Kick Plate, Charcoal	Scirocco Lux, Scirocco Plus
FILTER1	Charcoal Filter	Charcoal	Camino Pro, Chloe, Classica Plus, Cristal, Inca HC, Inca SD, Inca In Light, Inca Lux, Inca Lux Plus, Inca Pro 18, Inca Pro Plus, Inca Smart SS, High-Light, Nova Pro,Stratus, Tender, Zoom
FILTER1LL2	Long Lasting Charcoal Filter	Charcoal	Camino Pro, Chloe, Classica Plus, Cristal, Inca HC, Inca SD, Inca In Light, Inca Lux, Inca Lux Plus, Inca Pro 18, Inca Pro Plus, Inca Smart SS, High-Light, Nova Pro,Stratus, Tender, Zoom
FILTER2	Charcoal Filter	Charcoal	Cylindra, Cylindra Isola, Dama, Dama Isola, Stilo, Stilo Glass, Stilo Suprema, Tratto
FILTER4	Charcoal Filter	Charcoal	Inca Smart GR / SS 240 cfm
FILTER5	Charcoal Filter	Charcoal	Levante G, Levante II, Tivano
FILTER6	Charcoal Filter	Charcoal	Breva Pro
FILTER7	Charcoal Filter Round	Charcoal	Flexa
FILTER8	Charcoal Filter	Charcoal	Levante E
FLANGE3	3 ¼ x 10" transition	10" Round to 3 ¼" x 10" Rectangle Flange	High-Light, Scirocco Lux, Scirocco Plus
FLANGE10	Duct Plate	10" Duct plate	High-Light, Scirocco Lux, Scirocco Plus
HIGH2	High Ceiling Chimney Kit	1 Tall Upper Chimney And Internal Structure	

# **ACCESSORY GUIDE**

Model #	Item Description	Includes	Models Compatible with
HIGH4	High Ceiling Chimney Kit	2 Tall Chimneys	Dama, Nova Pro, Stilo, Stilo Glass, Stilo Suprema, Tratto
HIGHCLPL	High Ceiling Chimney Kit	2 Tall Chimneys	Classica Plus
HIGHTNDR	High Ceiling Chimney Kit	1 Tall Upper Chimney	Tender
INLBKIT	In-Line Blower Kit	10" Duct Plate With Wiring Box	Inca Pro Plus
LINE30ST	Standard Liner 30"	Liner With Hardware	Inca HC 29 , Inca In Light 28, Inca Lux 28, Inca Lux Plus, Inca SD 29, Inca Smart 28
LINE36ST	Standard Liner 36"	Liner With Hardware	Inca HC 29 ,Inca In Light 28, Inca Lux 28 , Inca SD 29, Inca Smart 28, Inca Lux Plus
LINE36PT	Pro Liner 36"	Liner With Hardware	Inca HC 35 ,Inca In Light 35, Inca Lux 35, Inca SD 35
LINSPT301228	Self Supporting Liner 30 x 12	30" wide self supporting liner with hardware (check model compatibility)	Inca Smart 28 , Inca In Light 28, Inca Lux 28, Inca Lux Plus
LINSPT361228	Self Supporting Liner 36 x 12	36" wide self supporting liner with hardware (check model compatibility)	Inca Smart 28 , Inca In Light 28, Inca Lux 28, Inca Lux Plus
MUDAMPER6	6" Make Up Air Damper	Damper, Switch And Transformer	Camino Pro, Chloe, Classica Plus, Cristal, Cylindra, Cylindra Isola, Dama, Dama Isola, High-Light, Inca HC, Inca In Light, Inca Lux, Inca SD, Inca Pro Plus, Inca Lux Plus, Nova Pro, Scirocco Lux, Scirocco Plus, Stilo, Stilo Glass, Stilo Suprema, Stratus Isola, Tender, Tratto
MUDAMPER8	8" Make Up Air Damper	Damper, Switch And Transformer	Breva Pro, Camino Pro, Chloe, Classica Plus, Cristal, Cylindra, Cylindra Isola, Dama, Dama Isola, High-Light, Inca HC, Inca In Light, Inca Lux, Inca SD, Inca Pro Plus, Inca Lux Plus, Nova Pro, Scirocco Lux, Scirocco Plus, Stilo, Stilo Glass, Stilo Suprema, Stratus Isola, Tender, Tratto
MUDAMPER10	10" Make Up Air Damper	Damper, Switch And Transformer	High-Light, Inca Pro Plus, Breva Pro, Inca Pro 18, Inca Pro Plus, Scirocco Lux, Scirocco Plus, Camino Pro
REMORIG	Wireless Remote Control	Remote Control	Breva Pro, Chloe, Classica Plus, Cylindra, Cylindra Isola, Dama, Dama Isola, Inca HC, Inca Lux, Inca Lux Plus, Inca Pro 18, Inca SD, Levante II, Nova Pro, Scirocco Lux, Stilo, Stilo Glass, Stilo Suprema, Tender, Tivano, Tratto
TELEPRO30	Telescopic Chimney Kit 30"	(2) Telescopic chimneys and hardware	Breva Pro 30" ONLY
TELEPRO36	Telescopic Chimney Kit 36"	(2) Telescopic chimneys and hardware	Breva Pro 36" ONLY
TELEPRO48	Telescopic Chimney Kit 48"	(2) Telescopic chimneys and hardware	Breva Pro 48" ONLY
WIREBOX	Fixed Wiring Box	Wiring Box With Hood Cabling	Classica Plus, Cristal, Dama, Inca HC, Inca Lux, Inca Lux Plus, Inca In Light, Inca Pro 18, Inca SD, Inca Smart, Nova Pro, Stilo, Stilo Glass, Stilo Suprema, Tender, Tratto
WIREBOX2	Fixed Wiring Box	Wiring Box With Hood Cabling	Breva Pro ONLY
WIREBOX3	Fixed Wiring Box	Wiring Box With Hood Cabling	Inca Lux, Inca Lux Plus

# **CEILING MINIMUM / MAXIMUM HEIGHTS**

	Ducted Minimum 24" OFF	Ducted Maximum 30" OFF	Recirculating Minimum 24" OFF	Recirculating Maximum 30" OFF	High Ceiling Minimum 24" OFF	High Ceiling Maximum 30" OFF
WALL CHIMNEY						
Breva Pro 11 *	6′ 11″	8′ 4″	6′ 11″	8′ 4″	N/A	N/A
Breva Pro 18 *	7′ 6″	8′ 11″	7′ 6″	8′ 11″	N/A	N/A
Chloe*	7′ 2 3⁄8″	8′ 8 ¾6″	7′ 2 3⁄8″	8′ 8 ¾6″	N/A	N/A
Camino 24" tall *	7′ 7″	8′ 11 1/8″	7' 7"	8′ 11 1⁄8″	N/A	N/A
Camino 48" tall *	8′ 1″	10′ 11 1⁄8″	8′ 1″	10′ 11 7⁄8″	N/A	N/A
Classica Plus	7′ 5 %16″	9′ 5 ¼″	7′ 9 1½6″	9′ 5 1⁄4″	8′ 11 ¹½16″	11′ 8 1⁄16″
Cylindra	7′ 11 1⁄16″	8′ 5 1⁄16″	7′ 11 1⁄16″	8′ 5 1⁄16″	N/A	N/A
Dama	7′ 2 5⁄16″	9'2 1/4"	7′ 6 %6″	9' 2 1/4"	9′ 7 3/8″	12'5 1/8"
Nova Pro	7′ 5″	8′ 11 ¾″	7′ 5 ¹5⁄16″	8′ 11 1½6″	9′ 11 ¾6″	12′ 8 ¹5⁄16″
Stilo	7′ 8 11/16″	9′ ¾″	7′ 8 11/16″	9′ ¾″	9′ 3 ½″	12′ 3⁄8″
Stilo Glass	7′ 8 11/16″	9′ ¾″	7′ 8 1½6″	9′ ¾″	9′ 3 ½″	12′ 3⁄8″
Stilo Suprema	7′ 8 11/16″	9′ ¾″	7′ 8 11/16″	9′ ¾″	9′ 3 ½″	12′ 3⁄8″
Tender	7' 7 ½"	9′ 10 ¾″	8′ 2 ¾6″	9′ 10 ¾″	9′ 6 1½16″	11′ 3 11⁄16″
Tratto	7′ 8 1⁄8″	9′ ¾6″	7′ 8 1⁄8″	9′ 3/16″	9′2 13⁄16″	12′ 3⁄8″
ISLAND CHIMNEY						
Cylindra Isola	7′ 6 5⁄16″	8′ 11 ¹¾6″	7′ 10 1⁄4″	8′ 11 ¹¾16″	N/A	N/A
Dama Isola	7′ 8 ¼″	9′ 3″	8′ 5/8″	9' 3"	10′ 3⁄16″	10′ 10 1⁄8″

	Ducted Minimum	Ducted Maximum	Recirculating Minimum	Recirculating Maximum	High Ceiling Minimum	High Ceiling Maximum
	35" OFF	72" OFF	35" OFF	72" OFF	N/A	N/A
CEILING HOOD						
High-Light Isola	5′ 11″	9′ 0″	5′ 11″	9′ 0″	N/A	N/A
Stratus Isola	5′ 11″	9′ 0″	5′ 11″	9′ 0″	N/A	N/A

### **NOTES:**

- All minimums at 24" off the stove, maximums at 30" off the stove (except ceiling hoods).
- \*Chloe & Camino includes Chimney Duct Cover Accessory (sold separately)
- Island Hoods can be adjusted to lower min. Refer to specific model's U&C Guide.
- For planning purposes only, see install instructions for final heights

### FABER CONSUMER WARRANTY & SERVICE

All Faber products are warranted against any defect in materials or workmanship for the original purchaser for a period of two (2) years from the date of original purchase (requires proof of purchase). This warranty covers labour and replacement parts. Faber, at its option, may repair or replace the product or components necessary to restore the product to good working condition. To obtain warranty service, contact the dealer from whom you purchased the range hood or Distinctive Appliances at 1-800-561-7265.

### The Warranties do not cover, and Faber shall not be liable for the following:

- 1. Service calls to correct the installation of your range hood, to instruct you on how to use your range hood, to replace or repair house fuses or to correct house wiring or plumbing.
- 2. Service calls to repair or replace range hood light bulbs, fuses, or filters. These consumable parts are excluded from warranty coverage.
- 3. Repairs when your range hood is used for other than normal, single-family household use.
- 4. Damage resulting from an accident, alteration, misuse, abuse, fire, flood, acts of God, improper installation, installation not in accordance with electrical or plumbing codes or Faber documentation, or use of products not approved by Faber.
- Replacement parts or repair labour costs for units operated outside the United States or Canada, including any non-UL or C-UL approved Faber range hoods.
- 6. Repairs to the hood resulting from unauthorized modifications made to the range hood.
- 7. Expenses for travel and transportation for product service in remote locations and pickup and delivery charges. Faber range hoods should be serviced in the home.

This warranty does not allow recovery of incidental or consequential damages, including, without limitation, direct, indirect, incidental, special or consequential damages, personal injury/wrongful death, or lost profits. The Faber warranty is limited to the above conditions and to the warranty period specified herein and is exclusive. Except as expressly specified in this agreement, Faber disclaims all express or implied conditions, representations, and warranties including, without limitation, any implied warranties of merchantability or fitness for a particular purpose. This warranty gives you specific legal rights that may vary from state to state.

### **NOTES**



### PRODUCT GUIDE 2024

# **GFABER**

T 800 361 0799 F 450 682 7943

www.distinctive-online.com info@distinctive-online.com

### **EASTERN CANADA**

Head Office & Warehouse 2025 Cunard Street Laval, QC H7S 2N1

### **PARTS & SERVICE**

service@distinctive-online.com 1-800-561-7265

### ORDER DESK

orderdesk@distinctive-online.com